

Annex 2 - North America



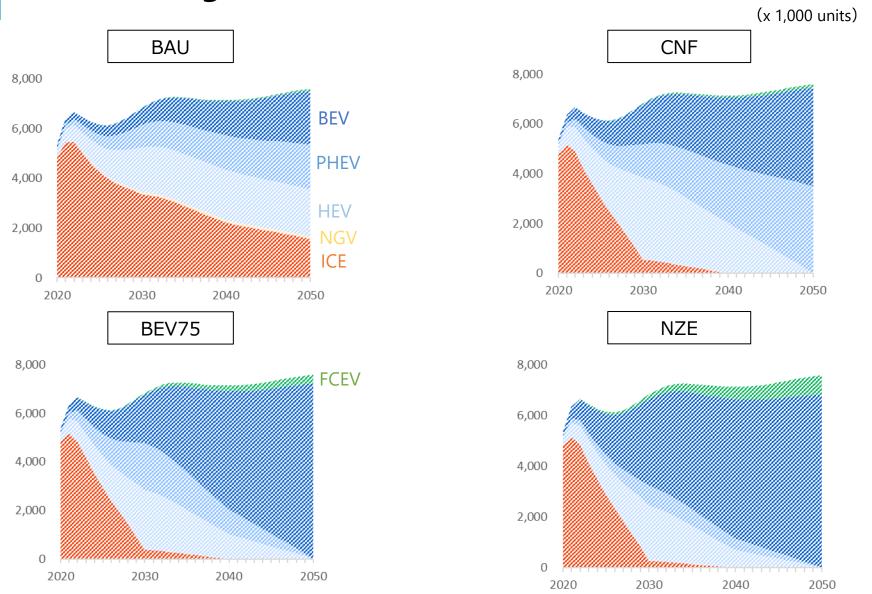
Trends in North America @2050

Scenario		Trends in North America	2050/2020 CO ₂ emissions
All	 Passenger cars and commercial vehicles: Significant increases in new vehicle sales; for motorcycles, gradual increases in new vehicle sales. For all vehicle types: Gradual increases in in-use fleets. 		
	Energy mix	mix • Share of clean energy is approximately 80%.	
CNF	Electrified vehicles	 Share of electrified vehicles in new vehicle sales for all vehicle types is almost 100%, with about 50% of new passenger cars being PHEVs. Share of BEVs/FCEVs in the in-use passenger car and commercial vehicle fleets is approximately 40%. 	-89% approx.
	Fuel mix	 More than 90% is CNF (synthetic fuels, biofuels) + electricity + hydrogen. CNF share represents approx. 30% of total fuel consumption in 2020. 	
BEV75	Electrified vehicles	 Share of BEVs/FCEVs in new vehicle sales for all vehicle types is 100%. Share of BEVs/FCEVs in the in-use passenger car and commercial vehicle fleets is approximately 60%. 	-90% approx.
	Fuel mix	 More than 90% is CNF (synthetic fuels, biofuels) + electricity + hydrogen. CNF share represents 25% approx. of total fuel consumed in 2020. 	
NZE	Electrified vehicles	 Share of BEVs/FCEVs in new vehicle sales for all vehicle types is 100%. Share of BEVs/FCEVs in the in-use passenger car and commercial vehicle fleets is approximately 80%. 	-87% approx.
	Fuel mix	 About 80% is biofuels + electricity + hydrogen. (Assumption: Synthetic fuels = 0%.) Biofuel share = approx. 10% of total fuel consumption in 2020. 	

In all non-BAU scenarios, CO2 emission levels are approximately -90% compared to 2020.

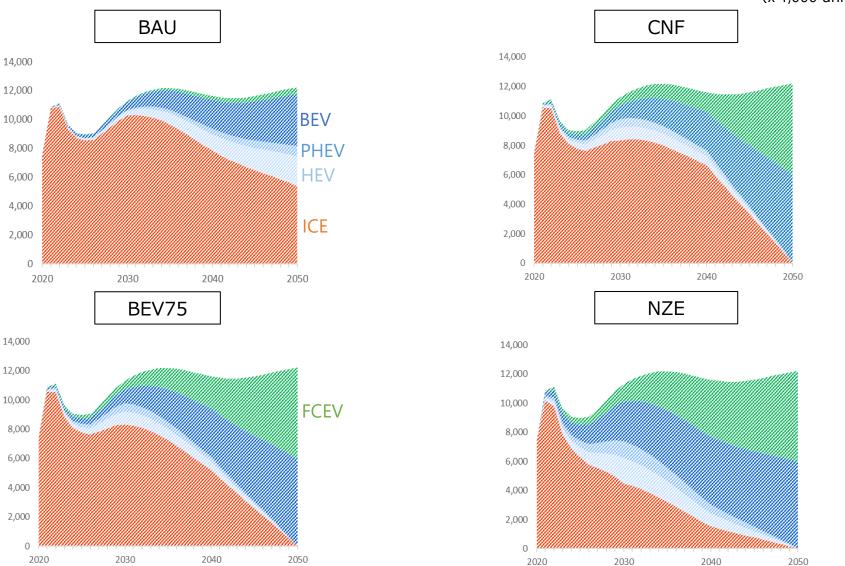


New Passenger Car Sales (North America)



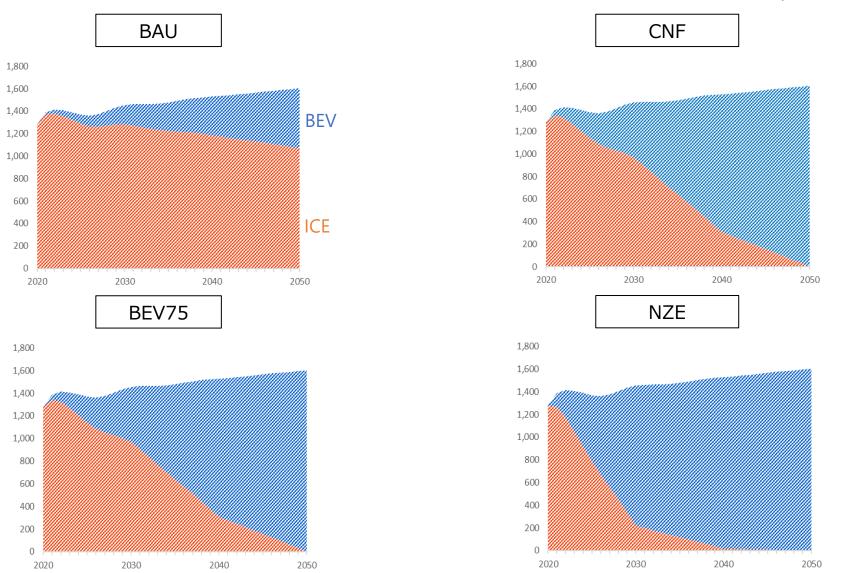


New Commercial Vehicle Sales (North America)



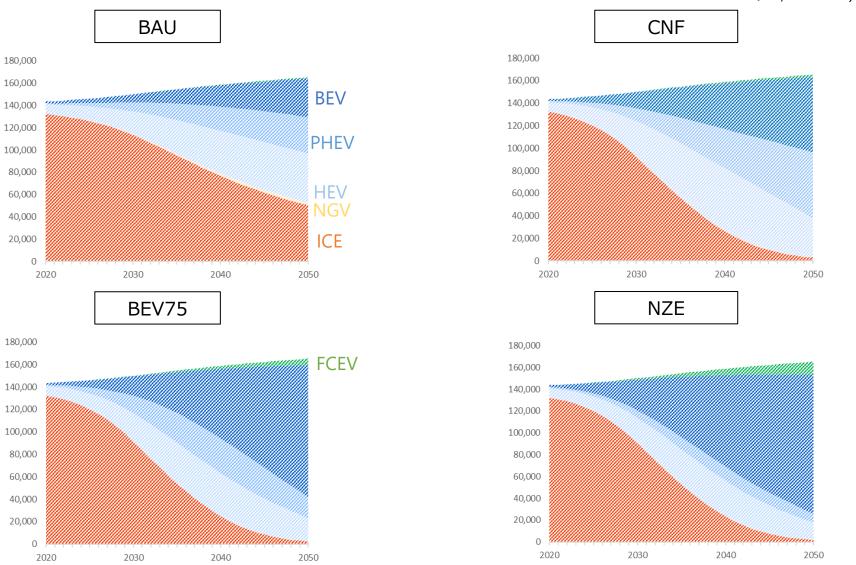


New Motorcycle Sales (North America)



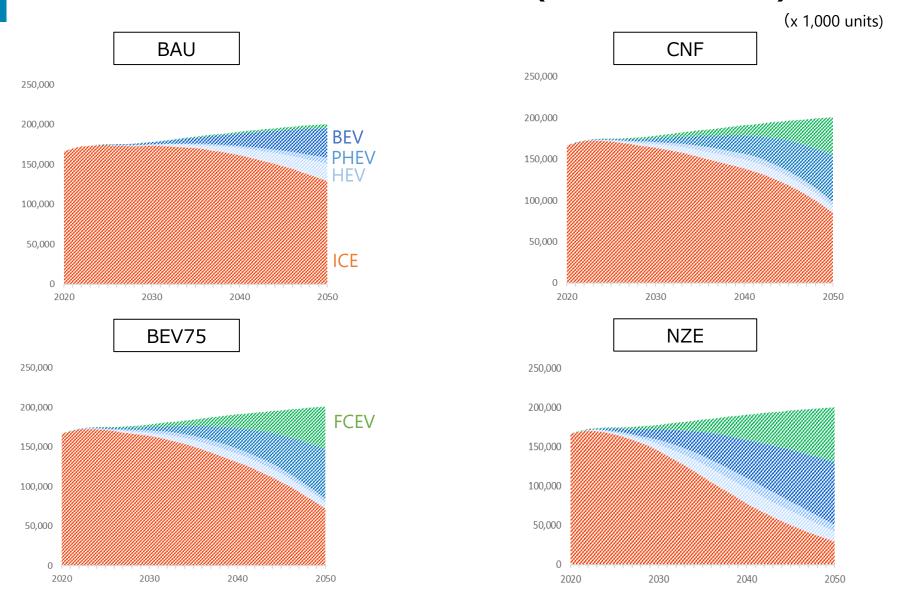


In-Use Passenger Car Fleet (North America)



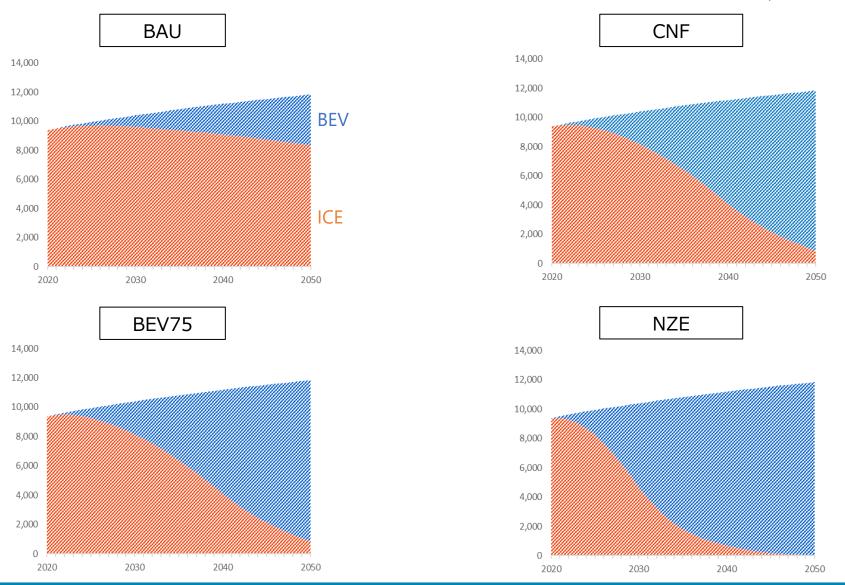


In-Use Commercial Vehicle Fleet (North America)





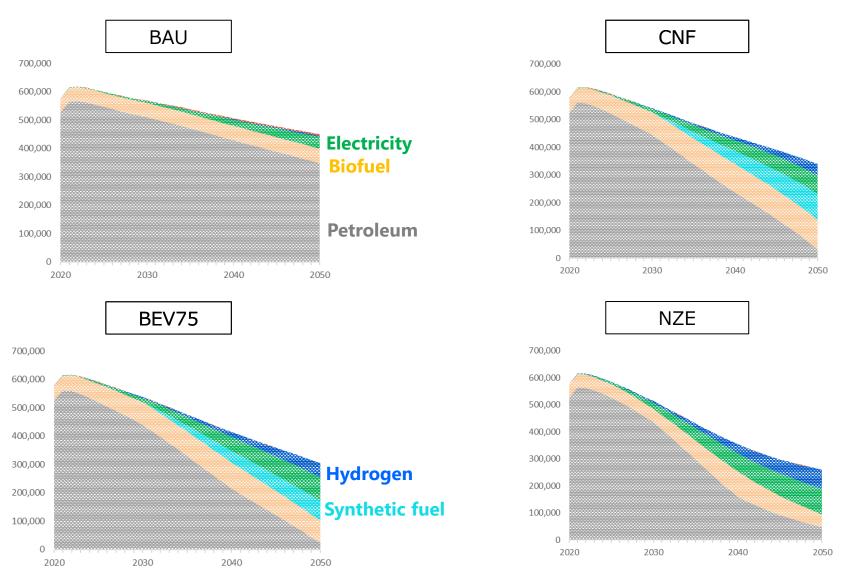
In-Use Motorcycle Fleet (North America)





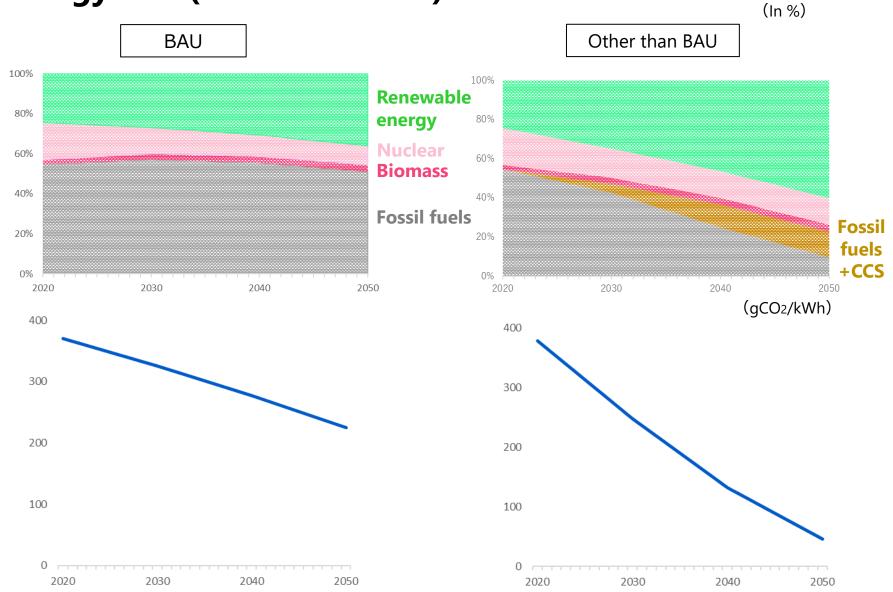
Automotive Fuel Mix (North America)

(In ktoe)





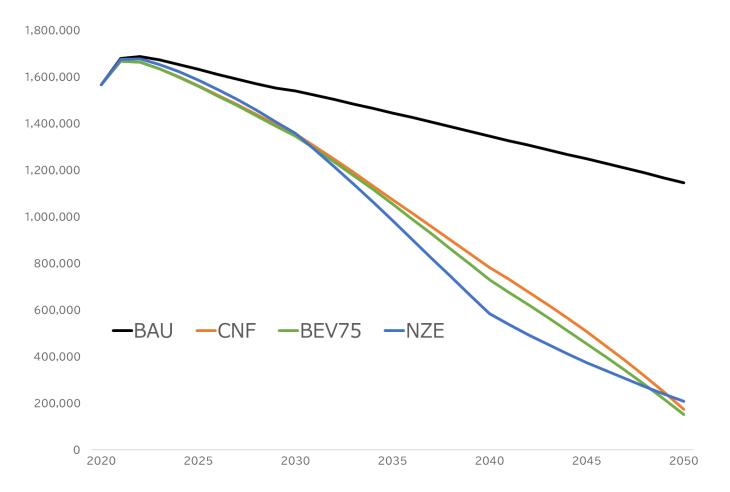
Energy Mix (North America)





CO2 Emissions (North America)

(In ktCO₂)



In all the non-BAU scenarios, CO2 emission levels are approximately -90% compared to 2020.