

# Annex 8 – Middle East



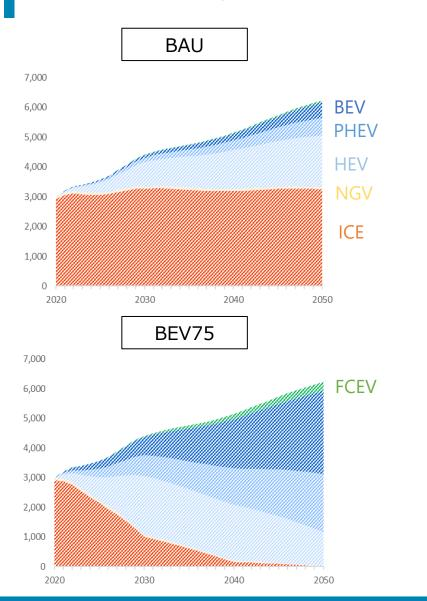
# Trends in the Middle East @2050

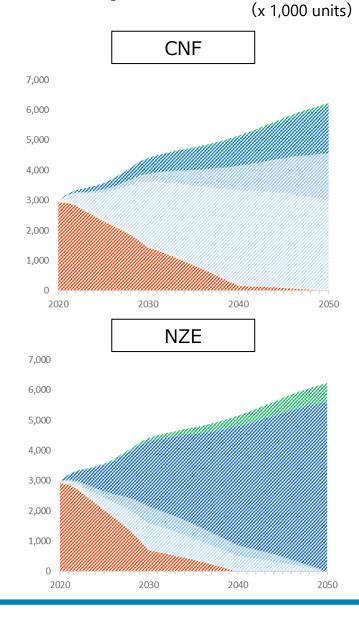
Scenario	Trends in the Middle East		2050/2020 CO2 emissions
All	Market	• For all vehicle types: Significant increases in both new vehicle sales and in-use fleets.	
	Energy mix	• Share of clean energy is approximately 75%.	
CNF	Electrified vehicles	<ul> <li>Share of electrified vehicles in new passenger car sales is almost 100%, with about 30% of new passenger cars being BEVs/FCEVs.</li> <li>Share of BEVs/FCEVs in the in-use passenger car and commercial vehicle fleets is approximately 20%.</li> </ul>	-30% approx. (In CNF+, -56% approx.)
	Fuel mix	<ul> <li>Share of biofuels + electricity + hydrogen is approx. 60%.</li> <li>CNF share represents approx. 23% of total fuel consumption in 2050. (In CNF+ scenario, CNF share increases to 51%.)</li> </ul>	
BEV75	Electrified vehicles	<ul> <li>Share of electrified vehicles in new passenger car and commercial vehicle sales is 100%, with about 50% being BEVs/FCEVs.</li> <li>Share of BEVs/FCEVs in the in-use passenger car and commercial vehicle fleets is approximately 40%.</li> </ul>	-45% approx.
	Fuel mix	<ul> <li>Share of biofuels + electricity + hydrogen is approx. 70%.</li> <li>CNF share represents approx. 20% of total fuel consumption in 2050.</li> </ul>	
NZE	Electrified vehicles	<ul> <li>Share of BEVs/FCEVs in new vehicle sales for all vehicle types is 100%.</li> <li>Share of BEVs/FCEVs in the in-use fleets for all vehicle types is more than 80%.</li> </ul>	-65% approx.
	Fuel mix	<ul> <li>About 70% is biofuels + electricity + hydrogen. (Assumption: Synthetic fuel = 0%.)</li> <li>Biofuel share = 4% of total fuel consumption in 2050.</li> </ul>	
$CO_2$ emission levels range between about -30% to -65% compared to 2020			

CO2 emission levels range between about -30% to -65% compared to 2020. (CO2 emissions in two scenarios are within or lower than the IPCC 2050 1.5°C climate scenarios' -42% to -68% range.)



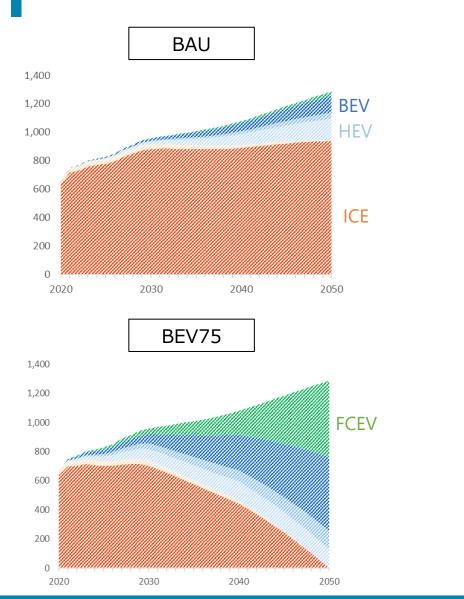
## New Passenger Car Sales (Middle East)

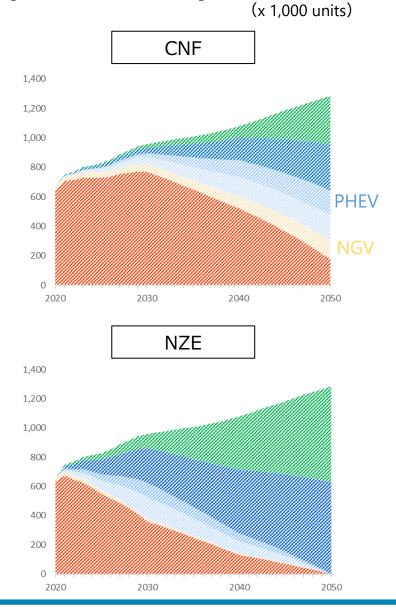






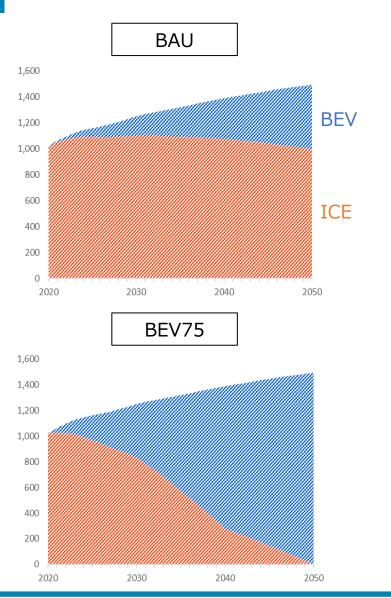
## New Commercial Vehicle Sales (Middle East)

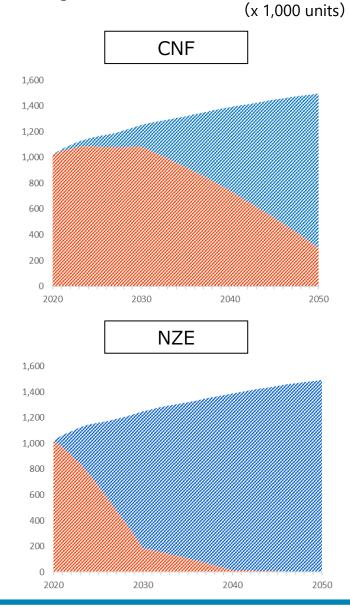






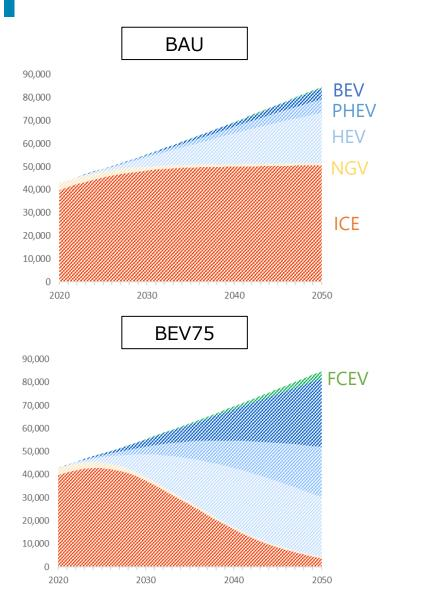
#### New Motorcycle Sales (Middle East)

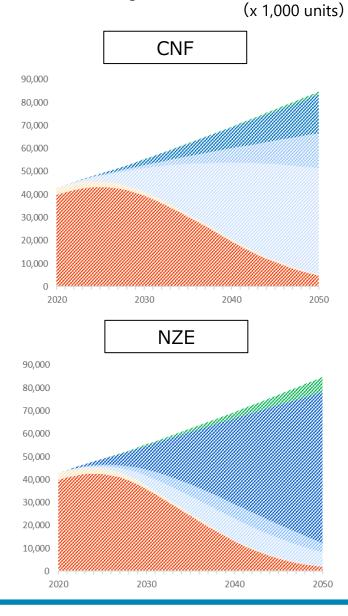






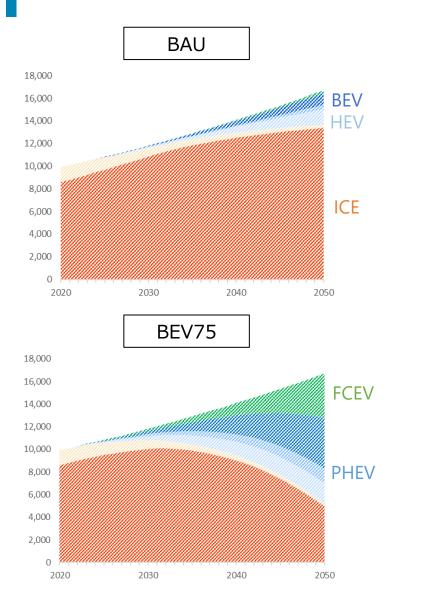
## In-Use Passenger Car Fleet (Middle East)

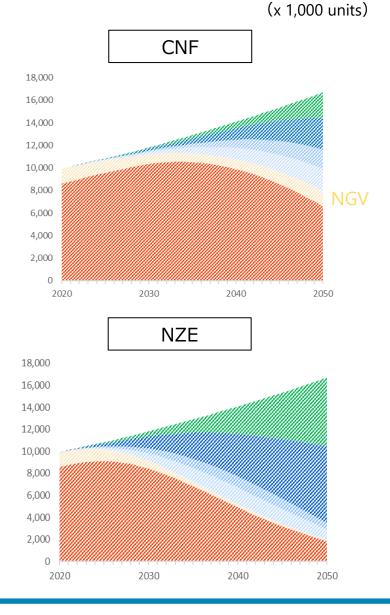






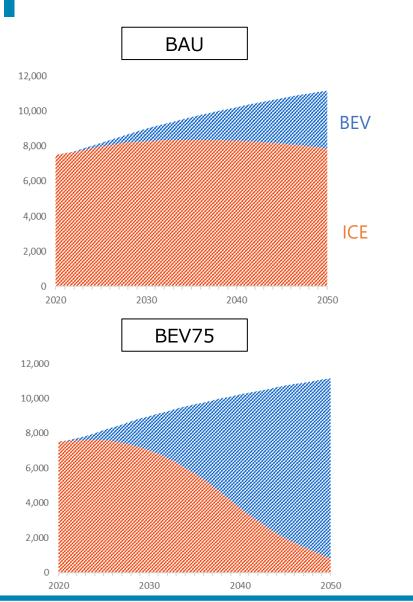
## In-Use Commercial Vehicle Fleet (Middle East)

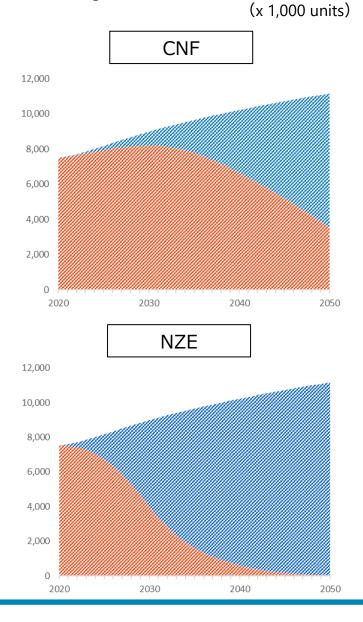






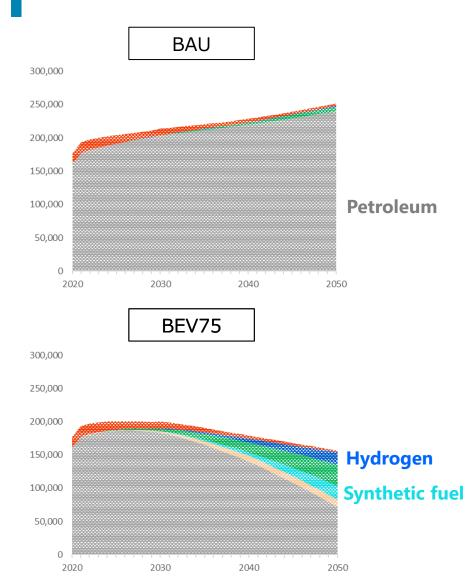
### In-Use Motorcycle Fleet (Middle East)

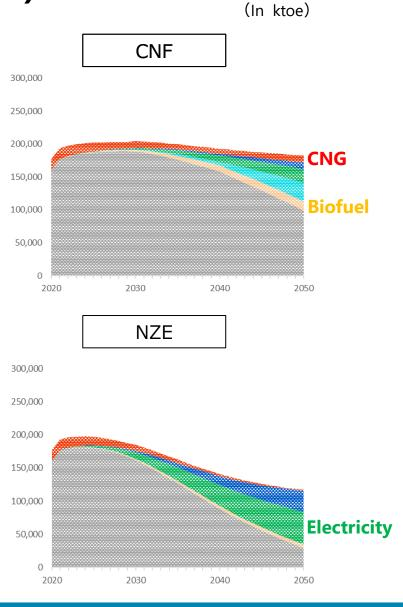






### **Automotive Fuel Mix (Middle East)**

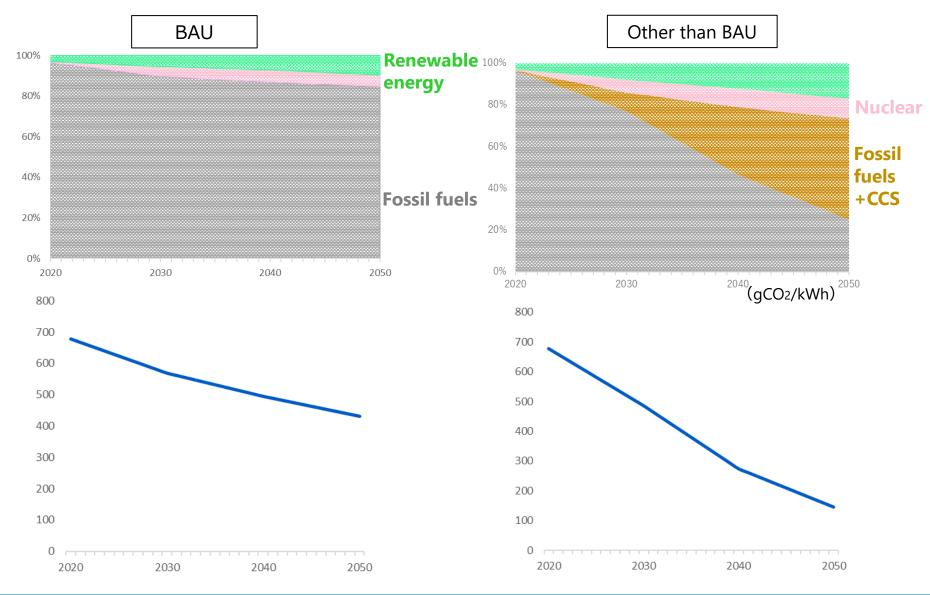






## **Energy Mix (Middle East)**

(In %)





# **CO2 Emissions (Middle East)**

